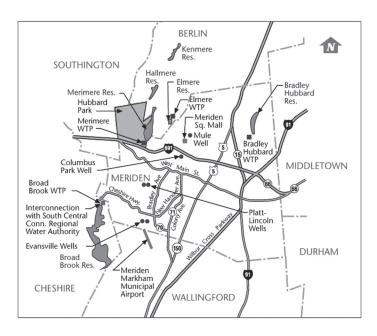
Meriden Water Division Answers Your Drinking Water Questions

Q: Where does my water come from?

A: Water supplied to you from the Meriden Water Division actually has several different sources. Each of these sources is shown on the map below. These sources include four reservoirs on the Meriden-Berlin town line, the Broad Brook Reservoir on the Meriden-Cheshire town line, the Bradley-Hubbard Reservoir in the northeast corner of Meriden, and six groundwater wells located throughout the City. Depending on system requirements, the City also purchases water from the South Central Connecticut Regional Water Authority. Water from the reservoirs is treated at one of Meriden's four water treatment plants. Water from each well is treated at each individual well field. After water is treated, it is distributed to city homes and businesses through a vast network of underground pipelines.



Q: What is being done to improve the system?

A: The Meriden Water Division is constantly trying to enhance both the quality and taste of your water.

Routine maintenance such as water main flushing is performed to clean the pipes of iron and other deposits that accumulate over time. Capital improvement projects also can improve the water. The Meriden Water Division is in the process of planning an upgrade to the Elmere Water Treatment Plant. Distribution system improvements are performed on a yearly basis. These improvements include cleaning and cement lining of water mains along with valve and fire hydrant repairs or replacement.

Q: Why does the taste and odor of my water vary?

A: Water naturally varies in taste and odor at different times of the year and will vary due to different sources. Typically, taste and odor compounds in water sources are more common during the summer. Because Meriden utilizes different sources based on the need and time of the year, certain customers will notice the different tastes and odors as the sources and seasons change.

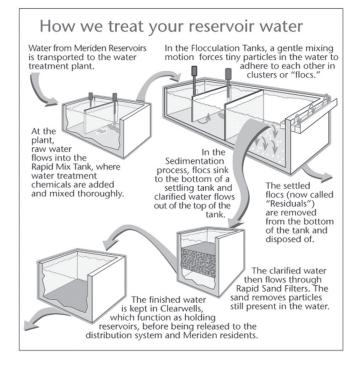
Q: Could there be lead in my water?

A: Lead was not detected in samples from our drinking water plants above state and federal regulated levels. The Meriden Water Division adds a phosphate-based corrosion inhibitor that aids in reducing lead and copper corrosion in the distribution system. Regularly monitored levels of the corrosion inhibitor were consistently within the range desired for corrosion control. The addition of this chemical helps to provide the safest drinking water possible.

Even though we use a corrosion inhibitor, lead can leach from common household plumbing fixtures, which is the likely cause of low levels of lead detected within our distribution system. Older homes are more likely to have fixtures that contain lead. To minimize exposure to lead in your tap water, run the water until it is cold (about 30 to 60 seconds) if it has been standing in the pipes for more than six hours.

Q: Does our water contain fluoride?

A: Fluoride is added to your water to help prevent tooth decay. Levels of fluoride are consistently within limits set by state and federal regulation.



Together We Can Safeguard Our Water Supply

The Water Division is constantly checking water quality

Through the federal Safe Drinking Water Act (SDWA), the U.S. Environmental Protection Agency (U.S. EPA) sets national limits for hundreds of substances in drinking water and also specifies various treatments that water systems must use to remove those substances. The Meriden Water Division continually monitors for these substances, using sophisticated equipment and advanced procedures.

The public has a part to play too

The SDWA requires that we provide you with detailed information on water quality each year. We are happy to do this, because customers who are informed are our best allies in supporting improvements necessary for the long-term health of our water system. And remember—our City Council meetings are open to the public. You are always welcome to attend and to voice your views on our drinking water. For information on meeting times and location, please contact the City Clerk at 203-630-4030. For more information about contaminants and potential health effects, call the U.S. EPA's Safe Drinking Water Hotline at 800-426-4791.

Water Conservation Tips


Conservation is an important first step in preserving our water supply. Using these measures can also save you money by reducing your water and sewer bills. Here are a few suggestions.

Conservation measures you can use inside your home

- Fix leaking faucets, pipes, and toilets
- Install water-saving devices in faucets, toilets and appliances
- Replace high-water-use fixtures
- Wash only full loads of laundry
- Do not use the toilet for trash disposal
- Take shorter showers
- $\bullet\,$ Do not let the water run while shaving or brushing teeth
- Run the dishwasher only when full

You can conserve outdoors as well

- Water the lawn and garden in the early morning or evening
- Use mulch around plants and shrubs
- Repair leaks in faucets and hoses
- $\bullet\,$ Use water-saving nozzles and sprinkler heads
- Use water from a bucket to wash your car and save the hose for rinsing



City of Meriden

This annual "consumer confidence report" also includes information on topics such as where our water comes from, what is being done to improve the water system, and how you can help preserve our water supply.

What's In My Water? – Meriden Water-Quality Analysis

Contaminant	Date Tested	Units	MCL	MCLG	Max Detected Level	Range Detected	Major Sources	Violation
Inorganic Contaminants								
Copper	2021	mg/l	AL=1.3 (1)	1.3	0.193 (1)		Corrosion of household plumbing systems; erosion of natural deposits	No ⁽¹⁾
Lead	2021	mg/l	AL=0.015 (1)	0	<0.0010 (1)		Corrosion of household plumbing systems, erosion of natural deposits	No ⁽¹⁾
Fluoride	2021	mg/l	4.0	4.0	1.09	0 - 1.09	Water additive which promotes strong teeth; erosion of natural deposits; discharge from fertilizer and aluminum factories	No
Nitrate	2021	mg/l	10	10	3.7	0.02 - 3.7	Runoff from fertilizer use; leaching from septic tanks, sewage; erosion of natural deposits	No
Barium	2021	mg/l	2	2	0.24	0.004 - 0.24	Discharge of drilling wastes; discharge from metal refineries; erosion of natural deposits	No
Chlorine	2021	mg/l	4	4	2.1	0.01 - 2.1	Water additive used to control microbes	No
Sodium	2021	mg/l	AL=100 (2)	NR	48.6	12 - 48.6	Stormwater runoff containing road salt	No ⁽²⁾
Iron	2021	mg/l	NR	0.3 (3)	0.03	0 - 0.03	Naturally occurring	No ⁽³⁾
Manganese	2021	mg/l	NR	0.05 (3)	0.03	0 - 0.03	Naturally occurring	No ⁽³⁾
Sulfate	2021	mg/l	NR	250 ⁽³⁾	15	ND - 15	Naturally occurring	No (3)
Chloride	2021	mg/l	NR	250 (3)	38	ND - 38	Water additive used to control microbes	No ⁽³⁾
Asbestos	2020 (4)	mfl	7	7	<0.218	<0.218	Decay of asbestos cement in water mains; erosion of natural deposits	No
Radioactive Contaminants								
Radium (combined)	2021	pci/1	5	0	2.57	<1.0 - 2.57	Erosion of natural deposits	No
Uranium	2021	ug/l	30	0	1.6	<1.0 - 1.6	Erosion of natural deposits	No
Microorganisms								
Turbidity (point of entry)	2021	NTU %>0.3	1 ⁽⁵⁾ 5% ⁽⁵⁾	NR NR	0.26 0%	0.06 - 0.26 0%	Soil runoff	No
Total Coliforms	2021	%	5%	0	ND	ND	Bacteria naturally present in the environment	No
Volatile Organic Contamina	nts							
Total TTHM	2021	ug/l	80 (6)	NR	67	31 - 67	Byproduct of drinking water disinfection	No
Total HAAS	2021	ug/l	60 (6)	NR	42	8 - 42	Byproduct of drinking water disinfection	No
Unregulated Contaminants								
Contaminant	Date Tested	Units	MCL	MCLG	Average	Range Detected	Major Sources	Violation
Total Organic Carbon	2019 (7)	ug/l	NR	NR	3,203	2,180- 4,780	Decaying natural organic matter	N/A
Bromochloroacetic Acid	2019 (7)	ug/l	NR	NR	1.73	0.486 - 3.3	Byproduct of drinking water disinfection	N/A
Bromodichloroacetic Acid	2019 (7)	ug/l	NR	NR	2.33	1.05 - 3.46	Byproduct of drinking water disinfection	N/A
Chlorodibromoacetic Acid	2019 (7)	ug/l	NR	NR	0.508	0.303-0.893	Byproduct of drinking water disinfection	N/A
Dibromoacetic Acid	2019 (7)	ug/l	NR	NR	0.373	0.328 - 0.463	Byproduct of drinking water disinfection	N/A
Dichloroacetic Acid	2019 (7)	ug/l	NR	NR	10.01	3.61 - 19.6	Byproduct of drinking water disinfection	N/A
Monochloroacetic Acid	2019 (7)	ug/l	NR	NR	2.46	2-2.92	Byproduct of drinking water disinfection	N/A

We are pleased to report that during the past year, the water delivered to your home or business complied with, or did better than, all state and federal drinking water requirements, unless noted in the table on the left. Each year we analyze thousands of water samples for bacteria, turbidity, inorganic contaminants, lead and copper, nitrate, volatile organic contaminants, total trihalomethanes, and synthetic organic contaminants. For your information, we have listed in the table on the left the substances that were detected in our drinking water during the year. Although all of the substances listed are under the Maximum Contaminant Level (MCL) set by U.S. EPA, we believe it is important that you know exactly what was detected and how much of the substance was present in the water.

Notes:

(1) Lead and Copper are regulated by a treatment technique that requires systems to control the corrosiveness of their water. If more than 10% of tap water samples exceed the action level, water systems must take additional steps. For copper, the action level is 1.3 mg/l, and for lead is 0.015 mg/l. The 90th percentile value is used in copper and lead monitoring.

- (2) Although sodium does not have a MCL, the State requires that the water supplier provide notification to customers of levels exceeding 100.0 mg/l. Therefore, if levels of sodium were recorded from a supply source in your area you were previously provided notification of the event. Elevated levels of sodium encountered are believed to be caused by road salt.
- (3) The EPA has established these National Secondary Drinking Water Regulations (NSDWRs) for contaminants that may cause cosmetic or aesthetic effects in drinking water. These standards are recommendations, not requirements, but the City of Meriden strives to comply with them.

 (4) Asbestos are not tested for every year; the most recent results available are given
- (5) Turbidity: As of January 1, 2002, turbidity may never exceed 1 NTU, and must not exceed 0.3 NTU in 95% of daily samples in any month.

 (6) These standards refer to locational running averages. Data from 2021 and the last three quarters of 2020 are included in figuring these averages.

 (7) The EPA established the Unregulated Contaminant Monitoring Rule (UCMR) to monitor for 30 contaminants to collect data for contaminants suspected to be present in drinking water, but that do not have health-based standards set under the Safe Drinking Water Act. EPA issues a new list of unregulated contaminants to be monitored by public water systems every 5 years. UCMR 4 is currently used to monitor for unregulated contaminants from 2017 to 2021. Unregulated contaminants are not tested for every year; the most recent results available are given.

Key To Table

AL = Action Level

MCL = Maximum Contaminant Level MCLG = Maximum Contaminant Level Goal

 $NTU = Nephelometric\ Turbidity\ Units$

ND = non-detectable NR= Not Regulated

mg/l = milligrams per liter

ug/l = micrograms per liter pci/l = Picocuries per liter

mfl = Million fibers per liter TTHM = total trihalomethanes

HAA5=five haloacetic acids N/A = Not Applicable

Understanding Contaminants

To ensure that tap water is safe to drink, U.S. EPA prescribes regulations limiting the amount of certain contaminants in water provided by public water systems. U.S. Food and Drug Administration regulations establish limits for contaminants in bottled water, which must provide the same protection for public health. Drinking water, including bottled water, may reasonably be expected to contain at least small amounts of some contaminants. The presence of these contaminants does not necessarily indicate that the water poses a health risk.

The sources of both tap and bottled drinking water include rivers, lakes, streams, ponds, reservoirs, springs, and wells. As water from these sources travels over the surface of the land or through the ground, it can acquire naturally occurring minerals (which in some cases could be radioactive) and substances resulting from the presence of animals or from a wide variety of human and industrial activities. Substances that may be present in source water include:

Inorganic Contaminants, such as salts and metals, which can be naturally occurring or may result from such things as urban stormwater runoff, industrial or domestic wastewater discharges, oil and gas production, or mining. This category of contaminants also includes the pesticides and herbicides used primarily in agriculture.

Radioactive Contaminants, which can be naturally occurring or may be the result of oil and gas production and mining activities.

Microbial contaminants, such as viruses and bacteria, which may come from sewage treatment plants, septic systems, agricultural livestock operations or wildlife.

Volatile Organic (and Synthetic) Contaminants, which are typically by-products of industrial processes and petroleum production, and may also come from gas stations, urban stormwater runoff, and septic systems.

As the table above demonstrates, the Meriden Water Division removes these contaminants prior to distribution.

Regulated Contaminants

Meriden Water Division tests for a large number of contaminants, though only detected contaminants are noted. Every regulated contaminant that we detected in the water is listed in the water-quality table above. In 2021, the Meriden Water Division's drinking water met or surpassed all federal and state drinking water standards, unless noted in the table above.

Unregulated Contaminants

The Meriden Water Division also utilizes a phosphate-based corrosion inhibitor as part of a lead and copper control program. The Division regularly monitors ortho-phosphate total levels; during 2021, levels ranged from 0.02 mg/l to 1.79 mg/l.

Some people may be more vulnerable to contaminants in drinking water than is the general population. Immunocompromised persons such as persons with cancer undergoing chemotherapy, persons who have undergone organ transplants, people with HIV/AIDS or other immune system disorders, some elderly, and infants can be particularly at risk from infections. These people should seek advice about drinking water from their health care providers. EPA/CDC guidelines on appropriate means to lessen the risk of infection by Cryptosporidium are available from the Safe Drinking Water Hotline (800-426-4791).

Health Matters

The presence of contaminants in drinking water does not necessarily indicate that the water poses a potential health threat.

A few contaminants, like copper, are in fact essential nutrients at appropriate, very low concentrations.

However, some people who drink water that contains copper in excess of the EPA's Action Level could experience gastrointestinal distress over a relatively short period of time. Over many years, ingesting water that contains copper in excess of the Action Level could lead to liver or kidney damage. People with Wilson's disease should consult their personal doctor about their water consumption.

Lead is also a concern. Infants and children who drink water containing lead in excess of the action level could experience delays in their physical or mental development. Children could show slight deficits in attention span and learning abilities. Adults who drink water containing lead in excess of the action level over many years could develop kidney problems or high blood pressure.

Source Water Assessment

Source Water Assessment Reports were completed by the Department of Public Health, Drinking Water Division for the Meriden Water Division. The assessment report can be found on the DPH's website: http://www.dir.ct.gov/dph/Water/SWAP/community/CT0800011.pdf. The assessment found that the public drinking water sources have susceptibility to potential sources of contamination, low for the reservoir sources, and ranging from moderate to high for the groundwater sources.